

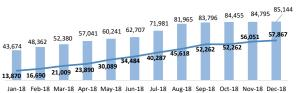
#### Burundi Refugee Situation - Tanzania Voluntary Repatriation Statistics

as of 31 December 2021

Age and Gender Composition of Population Repatriated													
Individuals		Households (HH)			Age &	Age & Gender							
Female	70,099	50.3%		Total Households		46,310		Age	0-4	5-11	12-17	18-59	60+
Male	69.399	49.7%		Female-headed		19,808	42.8%	Female	17,412	14,390	8,017	28,469	1,811
				Single male		15,179	32.8%	Male	17,661	14,524	7,760	27,851	1,603
Total Persons 139,498		100%	100%	Avg. HH size	3			Total	35,073	28,914	15,777	56,320	3,414
									25.1%	20.7%	11.3%	40.4%	2.4%

Repatriation Intention Registration and Departure Trends

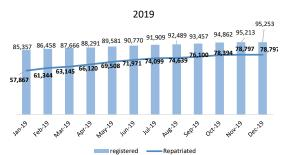


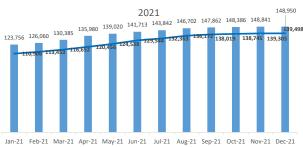


- Repatriated

2018

registered -





Registered Repatriated

Areas of Return - Burundi

Makamba

Ruyigi

Muyinga

Cankuzo

Rutana

Kirundo

Bururi

Karuzi

Gitega

Ngozi

Mwaro

Cibitoke

Bubanza

Rumonge

Bujumbura M/R

%

25.1%

22.5%

14.8%

10.4%

8.1%

6.0%

2.4%

2.3%

1.8%

2.0%

1.3%

1.2%

1.0%

0.3%

35,000

31,433

20,610

14,565

11,231

8,433

3,402

3,185

2,578

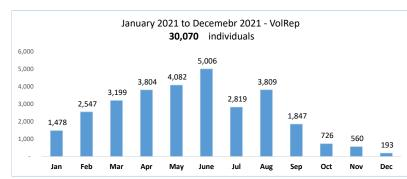
2,760

1,878

1,670

1,381

457 325 0.2%



#### **Registered and Processed vs Returned**

Repatriation Status	Mtendeli	Nduta	Nyarugusu	Total			
Pending Voluntariness Assessment *		481	7	488			
Pending Review **				-			
Pending Travel Arrangements		180	18	198			
Pending departure ***		1,246	294	1,540			
Repatriation Not Recommended****				-			
Withdrawn		4,321	179	4,500			
Repatriated	33,711	78,711	27,076	139,498			
Cases Inactivated or closed		2,668	5	2,673			
Total	33,711	87,607	27,579	148,897			

\* Registered at VolRep start, but some never returned to sign Voluntary Repatriation Forms when posted (No Show) \*\* Pending final assessment for VolRep (eg. Unaccompanied minors, PSNs)

\*\*\* Ready for departures (Awaiting posting for VolRep convoy) Includes No show for previous convoy postings \*\*\*\* Repatriation assessment advise not to repatriate (eg. Medical screening)

Previous Location	on - Tanzania		Legal Status of Persons Voluntarily Repatriated					
Nduta	78,711	56 42%	Legal Status	Female	Male	Total	%	
			Refugee	59,127	59,256	118,383	84.86%	
Mtendeli	33,711		Asylum-Seeker	10,126	9,259	19,385	13.90%	
Nyarugusu	27,076	19.41%	Other of concern	846	884	1,730	1.24%	
Total	139,498	100%	Total	70,099	69,399	139,498	100	

Muramvya	341	0.2%	
Kayanza	249	0.2%	
-	Ethinic Origin		
		000 00.00	
Hutu	130	,026 93.2%	

Ethinic Origin					
Hutu	130,026	93.2%			
Tutsi	4,411	3.2%			
Twa/Pygmy	5,061	3.6%			
Total	139,498	100%			

Total Time Duration Spent in Tanzania Before Repatriating							
Period	Total	%					
<1 Month	330	0.2%					
1-3 Months	2,180	1.6%					
4-6 Months	3,501	2.5%					
7-12 Months	22,872	16.4%					
>12 Months	110,615	79.3%					
Total	139,498	100%					

# 我们的产品



# 大数据平台

国内宏观经济数据库 国际经济合作数据库 行业分析数据库 条约法规平台

国际条约数据库 国外法规数据库

### 即时信息平台

新闻媒体即时分析 社交媒体即时分析

## 云报告平台

国内研究报告 国际研究报告

### 预览已结束, 完整报告链接和二维码如下:

https://www.yunbaogao.cn/report/index/report?reportId=5\_16706

