
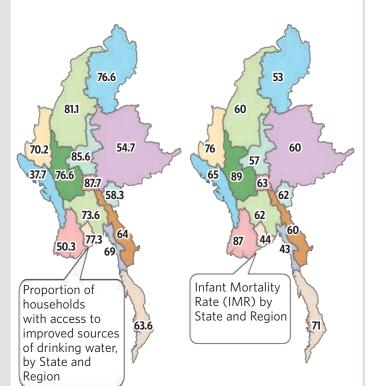
Drinking water
58.3% of all
household's main
source of drinking
water is classified as an
improved water source.
At the Union level it is
higher at 69.5%.









The Under-5 Mortality Rate for Kayah State is also equal to the Union

level rate of 72; 72 out of every 1,000 children die before reaching their fifth birthdav.

Life expectancy



A person in Kayah State lives on average until the age of 66.7 years, the Union level life expectancy is 66.8 years.



Housing amenities

48.6% of households use electricity as their main source of energy for lighting; there are wide disparities between State/Region and urban and rural areas. At the Union level it is 32.4%.



73.9% of households use firewood as their main source of energy for cooking. At the Union level it is 69.2%.





The Main Census Results
can be downloaded at:
www.dop.gov.mm
or http://myanmar.unfpa.org/census

2014 Myanmar Population and Housing Census

A Changing Population: Kayah State Figures at a Glance

May 2015



Kayah State Figures at a Glance

Population (March 2014)

Total 286,627

Male 143,213 (50%) Female 143,414 (50%)

Sex ratio 100 males per 100 females

Urban 72,418 (25%) Rural 214,209 (75%)

% of total population 0.56%

Population Density 24.4 persons per Km²



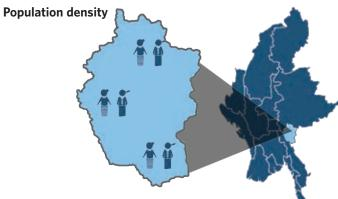




Department of Population,
Ministry of Immigration and Population
with technical support from UNFPA

How has the population of Kayah State changed between 1973, 1983 and 2014? 2014 286,627 1983 168,429

The population of Kayah State remains the smallest when compared with other States/Regions in the country.



The population density of Kayah State in March 2014 was 24.4 persons per Km, much lower than the Union level population density of 76 persons per Km.²

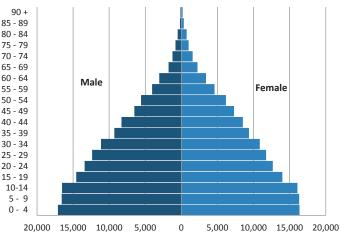
Population composition





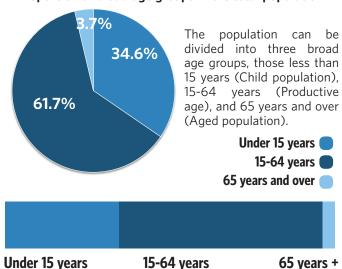
50% of the population are male and 50% are female

Population Pyramid of Kayah State, 2014



The population pyramid for Kayah State in 2014 displays a broad-based bottom, which illustrates that there are more children and young people in the population. It shows a youthful population. This is slightly different from the Union level pyramid which is pot-shaped, showing a declining proportion of the population in younger ages.

Proportion of broad age groups in the total population

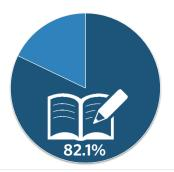


Dependency Ratio

99,003

In Kayah State the Total Dependency Ratio was 62 in 2014. The dependency ratio measures the pressure on the productive population. The Total Dependency Ratio is higher than at the Union Level which was 52.5 in 2014.

176.934





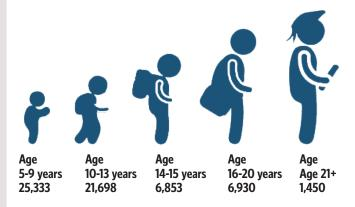
Literacy

Out of 175,570 people aged fifteen years and over, 144,085 reported that they were able to read and write. The literacy rate for Kayah State is 82.1%, lower than the Union literacy rate of 89.5%. Literacy rates are higher for males (87%) than females (77.6%).



School attendance

Out of 239,482 persons aged 5 years and above, and living in conventional households, 62,264 are currently in school.





10.690

Labour force participation rate

74.2% of all people who are of working age (15-64) were in the labour force. The proportion of males in the labour force is higher (88.1%) than females (60.4%).



Housing conditions

86.3% of households in Kayah State own their house.

我们的产品



大数据平台

国内宏观经济数据库

国际经济合作数据库

行业分析数据库

条约法规平台

国际条约数据库

国外法规数据库

即时信息平台

新闻媒体即时分析 社交媒体即时分析

云报告平台

数据智慧平台

预览已结束, 完整报告链接和二维码如下:

https://www.yunbaogao.cn/report/index/report?reportId=5_19845

