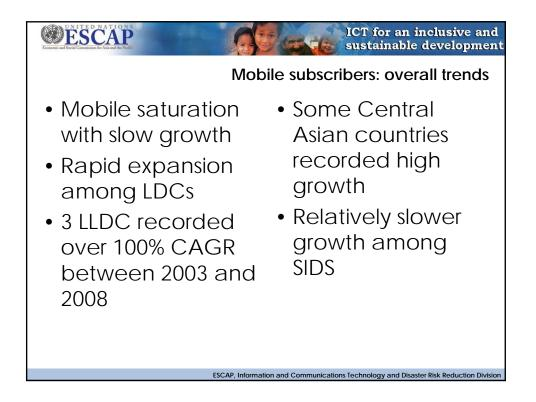




| Date Distance And | Public Profile | sion) | S | ICT for an inclusive and sustainable development | | |
|-------------------------------------------------------------------------------------------------------------------------------------------------------------------------------------------------------------------------------------------------------------------------------------------------------------------------------------------------------------------------------------------------------------------------------------------------------------------------------------------------------------------------------------------------------------------------------------------------------------------------------------------------------------------------------------------------------------------------------------------------------------------------------------------------------------------------------------------------------------------------------------------------------------------------------------------------------------------------------------------------------------------------------------------------------------------------------------------------------------------------------------------------------------------------------------------------------------------------------------------------------------------------------------------------------------------------------------------------------------------------------------------------------------------------------------------------------------------------------------------------------------------------------------------------------------------------------------------------------------------------------------------------------------------------------------------------------------------------------------------------------------------------------------------------------------------------------------------------------------------------------------------------------------------------------------------------------------------------------------------------------------------------------------------------------------------------------------------------------------------------------|-------------------|--------|------------------|-----------------------------------------------------------------------|--|--|
| | | | | Fixed telephone lines | | |
| Fixed telepho populations | one lines | per 10 | 00 | 19 out of 51 | | |
| Country Name | 2003 | 2008 | CAGR (%) | countries showed negative growth in | | |
| Australia | 52.6 | 44.5 | -3.3 | 2008, indicating | | |
| Republic of Korea | 53.3 | 44.3 | -3.6 | accelerated | | |
| Japan | 47.3 | 40.2 | -3.2 | transition to | | |
| Nepal | 1.4 | 2.8 | 14.4 | mobile and | | |
| Myanmar | 0.8 | 1.4 | 13.4 | broadband | | |
| Bangladesh | 0.5 | 0.8 | 10.9 | High CAGR | | |
| | | | | recorded among some LDCs | | |
| | | | ESCAP, Informati | ion and Communications Technology and Disaster Risk Reduction Divisio | | |



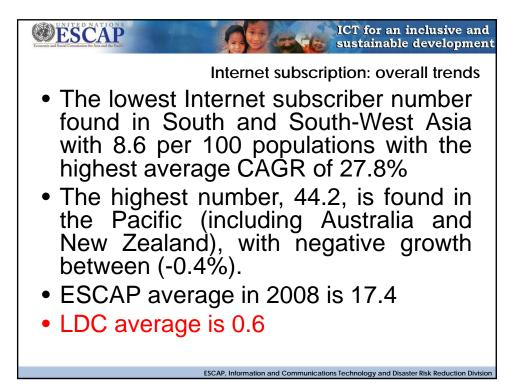
| | | for an inclusive an ainable developme | | | | | |
|--------------------------------------------------------------|--------------------------------------------------------------------------------------------------------------------------|-----------------------------------------------------------------------------------------------------------------------------------------------------------------------------------------------------------------------------------------------|--|--|--|--|--|
| Mobile subscribers Mobile subscribers per 100 populations | | | | | | | |
| | | | | | | | |
| 72.1 | 105.0 | 7.8 | | | | | |
| 71.2 | 94.7 | 5.9 | | | | | |
| 68.1 | 86.7 | 5.0 | | | | | |
| 1.5 | 49.7 | 101.0 | | | | | |
| 1.2 | 46.5 | 106.2 | | | | | |
| 0.4 | 36.5 | 150.1 | | | | | |
| 0.7 | 34.4 | 115.1 | | | | | |
| 0.9 | 29.0 | 101.3 | | | | | |
| 0.3 | 11.3 | 105.0 | | | | | |
| 0.2 | 6.9 | 103.9 | | | | | |
| | 2003 272.1 71.2 68.1 1.5 1.2 0.4 0.7 0.3 | 2003 2008 72.1 105.0 71.2 94.7 68.1 86.7 1.5 49.7 0.4 36.5 0.7 34.4 0.9 29.0 0.3 11.3 | | | | | |

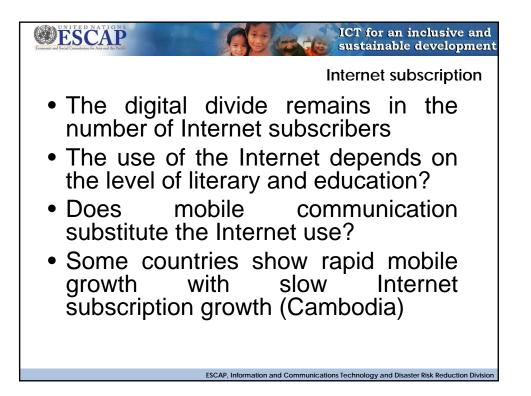






| ESCAP Entropy of East Constraints for Astron | | | for an inclusive and ainable development | | | |
|-------------------------------------------------|---------------------------|-----------------------|---------------------------------------------|--|--|--|
| Inte | ernet subscr | iption | | | | |
| Internet users per 100 populations | | | | | | |
| Country/Name | 2003 | 2008 | CAGR(%) | | | |
| Republic of Korea | 65.9 | 77.8 | 3.4 | | | |
| Japan | 48.4 | 69.2 | 7.4 | | | |
| Singapore | 53.8 | 67.3 | 4.6 | | | |
| Malaysia | 35.0 | 62.6 | 12.3 | | | |
| Cambodia | 0.3 | 0.5 | 13.0 | | | |
| Bangladesh | 0.2 | 0.3 | 13.8 | | | |
| Myanmar | 0.0 | 0.1 | 27.3 | | | |
| Timor-Leste | | 0.1 | | | | |
| | ESCAP, Information and Co | mmunications Technolo | ogy and Disaster Risk Reduction Division | | | |





| C C Car | | r an inclusive an nable developme | | | | |
|----------------------------------------|------------------------------------------------------------------------------------------|------------------------------------------------------------------------------------------------------------------------------------------------------------------------------------------------------------------------------------------------------------------------------------------------------------------------------------------------------------|--|--|--|--|
| Broadband Internet per 100 populations | | | | | | |
| 2003 | 2008 | CAGR(%) | | | | |
| 23.701 | 32.1 | 6.3 | | | | |
| 11.722 | 23.7 | 15.1 | | | | |
| 10.041 | 21.7 | 16.7 | | | | |
| 0.447 | 4.8 | 60.9 | | | | |
| 0.007 | 3.6 | 252.7 | | | | |
| 0.011 | 1.5 | 165.7 | | | | |
| 0.005 | 0.7 | 169.7 | | | | |
| 0.013 | 0.5 | 103.5 | | | | |
| 0.001 | 0.4 | 232.2 | | | | |
| 0.003 | 0.1 | 80.9 | | | | |
| | 2003 23.701 11.722 10.041 0.447 0.007 0.011 0.005 0.013 0.001 | Sustain populations 2003 2008 23.701 32.1 11.722 23.7 11.722 23.7 10.041 21.7 0.447 4.8 0.0007 3.6 0.011 1.5 0.005 0.7 0.013 0.5 0.001 0.4 | | | | |



- The most obvious digital divide appears in the number of broadband usage
- Correlation between decline in fixed

预览已结束, 完整报告链接和二维码如下:

https://www.yunbaogao.cn/report/index/report?reportId=5_8229

