

Ministry for Primary Industries Manatū Ahu Matua



## **NZ Joint Border Management System**

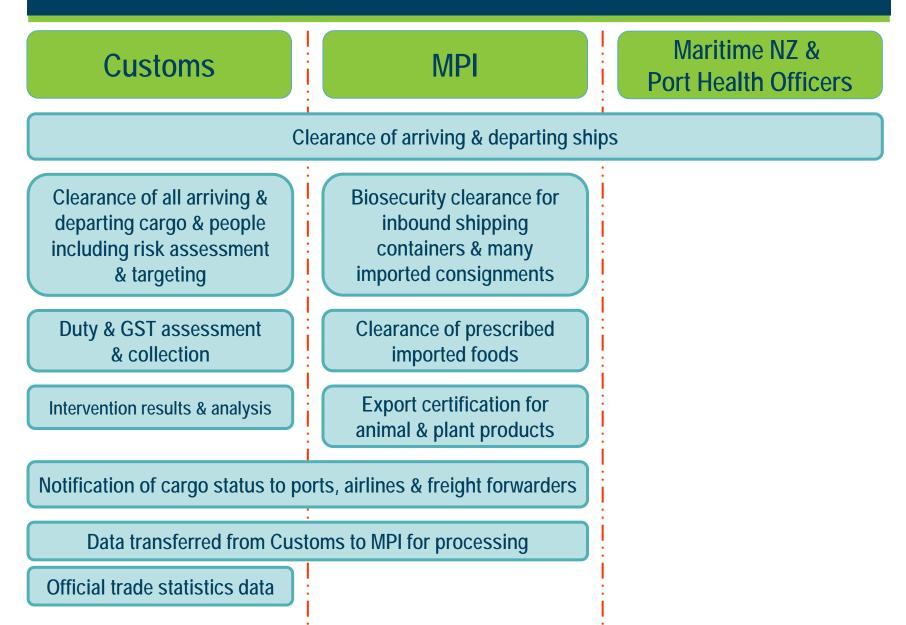
#### TSW Overview for WCO/ESCAP UNNExT Masterclass

October 2013

# **Problem Statement**

- Current systems are over 12 years old and at increasing risk of failure.
- Ongoing maintenance costs are progressively increasing.
- Current systems cannot adequately respond to the demands of a changing environment.
- There are opportunities to lower industry compliance cost, e.g.
  - Trade Single Window
  - Use technology for efficiencies in the goods supply chain e.g. with port companies
  - Biosecurity using same risk management platform as Customs.

#### What do the border systems do now?



#### **Current border transaction volumes**

- Processed over 2012 / 2013:
- 533,000 transactions clearing 3.48m export consignments
- 1.36m transactions clearing 6.02m import consignments
- 124,000 cargo reports for:

|--|

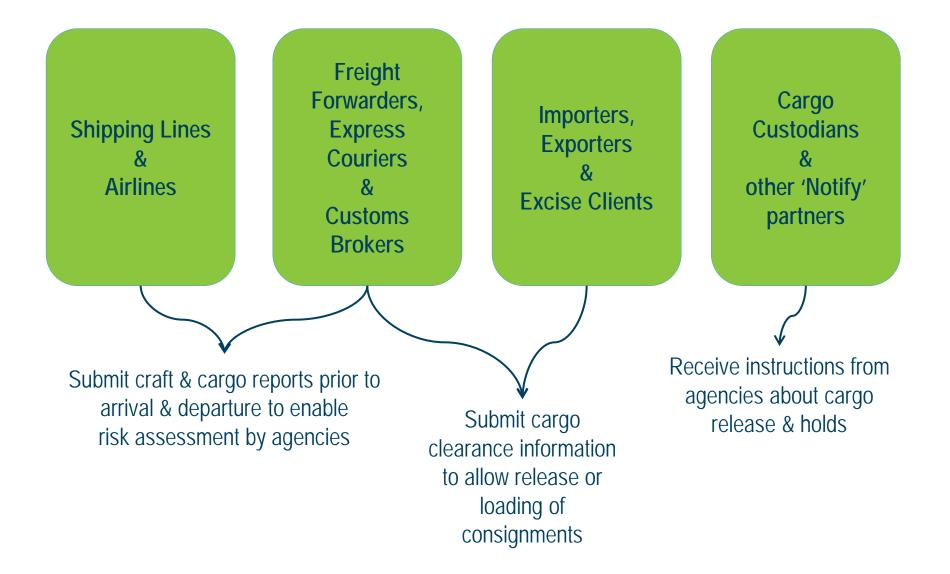
2,390 commercial ship arrivals & departures



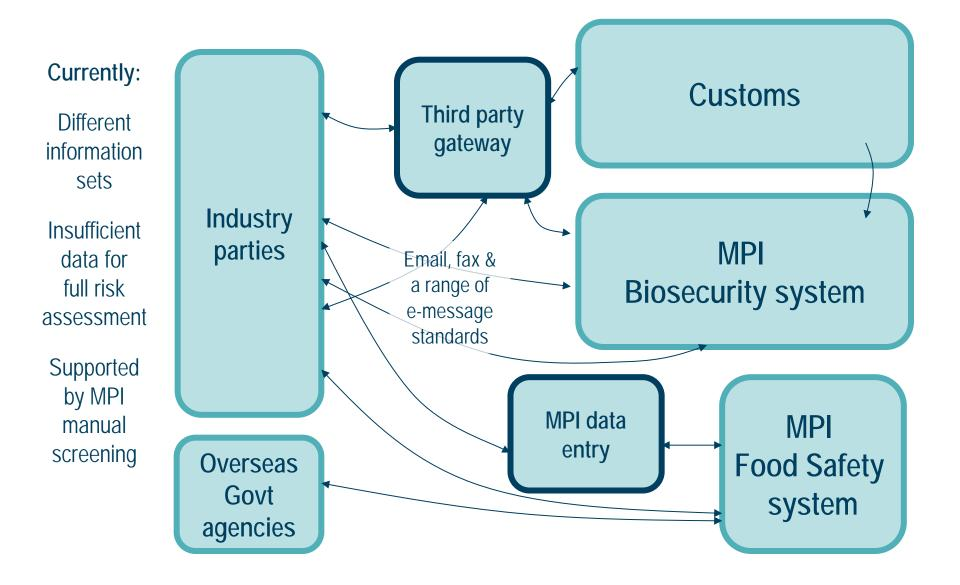
42,000 commercial aircraft arrivals & departures

50m mail items per year (in and out)

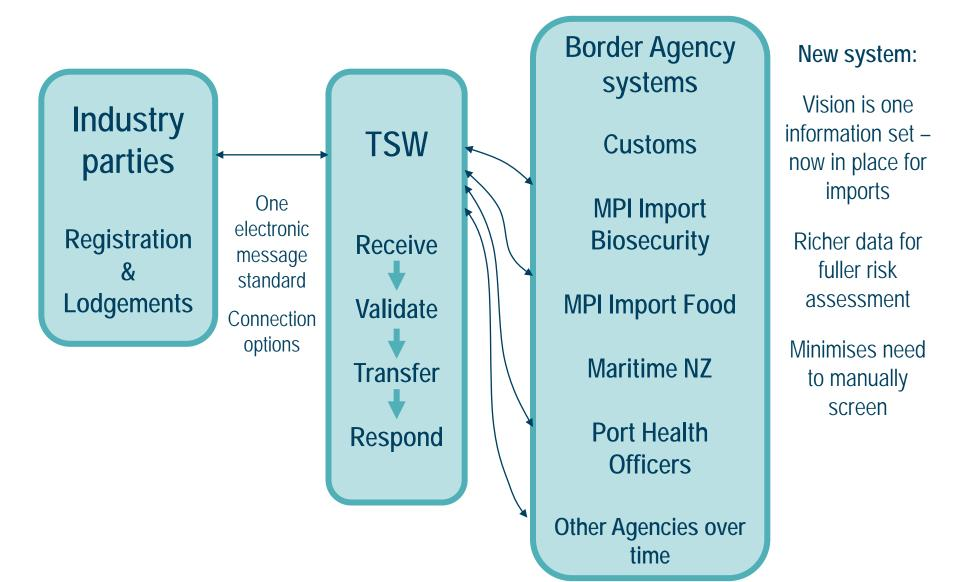
## Who are our clients?



#### **Current systems**



### **New Trade Single Window**



# **Ongoing development**

#### JBMS to date

- Sets up the core TSW which continues to be developed
- Foundations for risk assessment & intelligence capability

#### 1 August 2013 – TSW launch

 TSW Direct Connect & TSW Online

# JBMS next steps A further WCO3 message for cargo reporting by carriers

 TSW registration online for industry

#### Future work

• Enhancements for shipping



https://www.yunbaogao.cn/report/index/report?reportId=5\_6623

