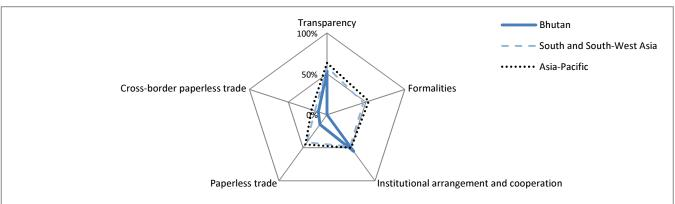
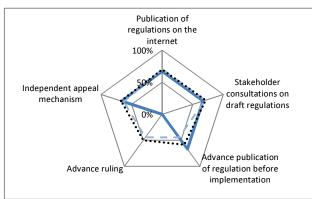
Joint United Nations Regional Commissions Trade Facilitation and Paperless Trade Implementation Survey 2015


BHUTAN



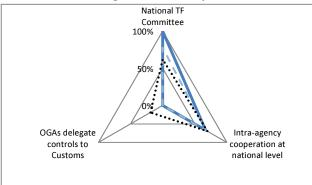
Transparency



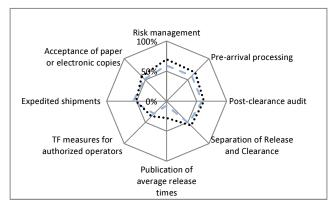
Paperless trade




Institutional arrangement and cooperation



Formalities



Cross-border paperless trade







[Cumulative implementation scores of core groups of measures; full implementation =100] 100 Cross-border paperless Performance area trade Bhutan Paperless 80 trade Frontier (full implementation) 60 Formalities ••• Asia-Pacific 40 South and South-Transparency West Asia 20 Institutional arrangement and cooperation 0

The level of implementation of trade facilitation measures in Bhutan (27%) is below the level in Asia-Pacific (46.5%). It is also lower than the level of implementation in South and South-West (42%). Among the five core groups of trade facilitation measures, the most implemented in Bhutan are "Institutional arrangement and cooperation" measures (55.6%). The least implemented are "Formalities" measures (0%).

Implementation of "Transparency" measures is below both the regional and sub-regional averages. The least implemented measure in this area is *Advance ruling*. Bhutan has not implemented any "Formalities" measures.

In "Paperless trade", Bhutan's implementation is below both the regional and sub-regional averages. E-Single window, E-submission of Customs declarations, E-Trade licenses, E-Air Cargo Manifests, E-Preferential Certificate of Origin, E-Payment of duties and E-Application for Customs refunds are least implemented.

Bhutan may focus its trade facilitation efforts in particular on implementation of "Formalities" measures, as well as on moving towards "Cross-border paperless trade".

我们的产品



大数据平台

国内宏观经济数据库 国际经济合作数据库 行业分析数据库 条约法规平台

国际条约数据库 国外法规数据库

即时信息平台

新闻媒体即时分析 社交媒体即时分析

云报告平台

国内研究报告 国际研究报告

预览已结束, 完整报告链接和二维码如下:

https://www.yunbaogao.cn/report/index/report?reportId=5_2824

