
How COVID-19 is changing the world: a statistical perspective







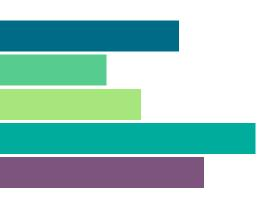
© 2020 Committee for the Coordination of Statistical Activities. Some rights reserved

This publication is copyrighted under the Creative Commons Attribution 3.0 IGO license.

The designations employed and the presentation of material on any map in this work do not imply the expression of any opinion what-soever on the part of the United Nations or other contributing organizations concerning the legal status of any country, territory, city or area or of its authorities, or con-cerning the delimitation of its frontiers or boundaries. Dotted and dashed lines on maps represent approximate border lines for which there may not yet be full agreement.

The publication has not been formally edited.


UNCTAD prepared the publication cover and provided desktop publishing.



Contributing organisations

Asian Development Bank (ADB) Bank for International Settlements (BIS) Cooperation Council for the Arab Countries of the Gulf (GCC) European Central Bank (ECB) Eurostat Food and Agriculture Organization of the United Nations (FAO) International Civil Aviation Organization (ICAO) International Labour Organization (ILO) International Monetary Fund (IMF) International Organization for Migration (IOM) International Telecommunication Union (ITU) Office of the United Nations High Commissioner for Human Rights (OHCHR) Organisation for Economic Co-operation and Development (OECD) Partnership in Statistics for Development in the 21st Century (PARIS21) United Nations Children's Fund (UNICEF) United Nations Conference on Trade and Development (UNCTAD) United Nations Development Programme (UNDP) United Nations Economic and Social Commission for Asia and the Pacific (UN ESCAP) United Nations Economic and Social Commission for West Asia (ESCWA) United Nations Economic Commission for Africa (UNECA) United Nations Economic Commission for Latin America and the Caribbean (ECLAC) United Nations Educational, Scientific and Cultural Organization (UNESCO) United Nations Entity for Gender Equality and the Empowerment of Women (UN Women) United Nations Environment Programme (UNEP) United Nations High Commissioner for Refugees (UNHCR) United Nations Human Settlement Programme (UN Habitat) United Nations Industrial Development Organization (UNIDO) United Nations Office for the Coordination of Humanitarian Affairs (OCHA) United Nations Office on Drugs and Crime (UNODC) United Nations Population Fund (UNFPA) United Nations Statistics Division (UNSD) United Nations World Tourism Organization (UNWTO) Universal Postal Union (UPU) World Bank (WB) World Health Organization (WHO) World Trade Organization (WTO)

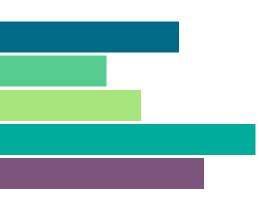




The Committee for the Coordination of Statistical Activities (CCSA)

The CCSA is comprised of international and supranational organizations, whose mandate includes the provision of international official statistics in the context of the *Principles Governing International Statistical Activities* (<u>https://unstats.un.org/unsd/ccsa/principles stat</u> activities/) and which have a permanent embedded statistical service in their organization and regular contacts with countries. The mandate of the CCSA is to ensure the efficient functioning of the international statistical system; develop common standards, platforms and methodologies; provide inter-institutional support; outreach; and advocacy for high quality official statistics.

More information can be found on the CCSA webpage: https://unstats.un.org/unsd/ccsa/



Introduction

COVID-19 has turned the world upside down. Everything has been impacted. How we live and interact with each other, how we work and communicate, how we move around and travel. Every aspect of our lives has been affected. Although the world is in lockdown, governments, epidemiologists, school principals, entrepreneurs and families around the world are already planning the next steps: how to safely reopen schools and businesses, how to commute and travel without transmitting or contracting infection, how to support those most affected by the crisis – the millions who have lost their livelihoods or their loved ones, how to ensure the already serious inequalities don't deteriorate further.

Decisions made now and in the coming months will be some of the most important made in generations. They will affect people all around the world for years to come. It is imperative that governments making those decisions have access to the best information available. Throughout this crisis, the international statistics community has continued to work together, in partnership with national statistical offices and systems around the world to ensure that the best quality data and statistics are available to support decision making during and after the crisis. This report gives a small flavor of that cooperation. It has been compiled jointly by 36 international organizations, under the aegis of the Committee for the Coordination of Statistical Activities (CCSA).

The United Nations and other partner organizations of the CCSA make a wealth of impartial data and statistics available free of charge with the spirit of promoting facts-based planning. This report presents a snapshot of some of the latest information available on how COVID-19 is affecting the world today. Although a wide range of topics are covered in this report, a consistency of message is clear – this is an unprecedented crisis, and no aspect of our lives is immune. The quantitative knowledge presented in this report covers different aspects of public and private life from economic and environmental fluctuations to changes that affect individuals in terms of income, education, employment and violence and changes affecting public services such as civil aviation and postal services. The report also puts a spotlight on the affects for some sub-population groups like women and children as well as geographical regions.

The statistics presented in this report are unprecedented. We are witnessing data points and inflections in trends that would have been unimaginable only a few months ago. New statistical records are being set on an almost weekly basis. By the end of April, 212 countries, territories or areas had reported confirmed cases of COVID-19. In the first four months of 2020, more than 3 million cases of infection had been confirmed and more than 210,000 deaths. Some startling economic numbers include a 9% year-on-year fall in global production and manufacturing output, nowcasts that the value of global merchandise trade will fall by almost 27% in Q2 2020, the largest fall in global commodity prices on record (-20.4% between February and March 2020). On the social side, we see the shocking loss of employment – a decline of almost 10.5% in total working hours, the equivalent of 305 million full-time workers. Some 1.6 billion students have been affected by school closures and the crisis will push an additional 40 – 60 million people into extreme poverty. The impact is being felt in every region. For example, for the Gulf region, forecasts predict a decline in GDP growth of between 0.6% (best) and -1.9% (worst scenario) in 2020, but a recovery of between 0.5% and 2.5% in 2021. Whereas in Europe, statistics are already reporting that GDP fell by 3.5% in Q1 2020 – the sharpest fall since their time series began in 1995.

The report also provides a glimpse into the challenges facing national statistical offices at the moment. At a time when statistics are most needed, many statistical systems are struggling to compile basic statistics, highlighting once again the need to invest in data and statistics, and the importance of having modern national statistical systems and data infrastructure.

The statistics presented in this report are the tip of the iceberg. Readers are encouraged to visit the websites of the contributing organizations, where they can find a wealth of data and high-quality information. As the Secretary General of the United Nations, Antonio Guterres, said: *"With common cause for common sense and facts, we can defeat COVID-19 -- and build a healthier, more equitable, just and resilient world"*. It is our sincere hope that this report contributes to that cause - with facts based on impartial statistics. Finally, we would like to give special thanks to the CCSA secretariat (UN-DESA) and the statistics team at UNCTAD, without whom this report would not have been possible.

Angela Me Chief Research and Trend Analysis Branch, UNODC

Co-chair CCSA

Haishan Fu Director, Development Data Group World Bank Co-chair CCSA



#StatisticalCoordination

TABLE OF CONTENTS

2

COVID-19

COVID-19: the first 4 months (WHO)
Responding with open data (OCHA) 12

ECONOMIC IMPACT

Vulnerabilities in banking systems (BIS) Aviation crisis (ICAO) Employment shock (ILO) Sharp fall in trade and commodity prices (UNCTAD) Trade in medical goods (WTO)	18 20 22 24
Global manufacturing declines (UNIDO)	26
Unprecedented challenge for Tourism (UNWTO) International postal services disrupted (UPU)	

SOCIAL IMPACT

Risks for agriculture and food (FAO)	34
Migration in a time of travel restrictions (IOM)	
ICTs minimise disruption (ITU)	
COVID-19 impacting the vulnerable and compounding existing inequalities (OECD)	
Human rights in a pandemic (OHCHR)	42
COVID-19 and human development (UNDP)	
Pollution and waste (UNEP)	
Schools out (UNESCO)	48
Forced displacement (UNHCR)	
Urban vulnerabilities (UN Habitat)	52
Children bear the brunt (UNICEF)	54
Impact on drugs and homicides (UNODC)	56
Differential impacts on women (UN Women)	58
Impact on poverty (WB)	

REGIONAL IMPACT

STATISTICAL IMPACT	and the second sec	78
Risks to health and wealth (UN ESCAP)		
GDP in the Gulf (GCC) COVID-19 in Africa (UNECA)		 72
Impact on statistical activities (ESCWA) Sharp decline in EU GDP (Eurostat)		 68
Economic impact of COVID-19 (ADB) Regional policy actions (ECLAC)		

STATISTICAL IMPACT

Still producing economic statistics (ECB)80)
Innovation, resiliency and cooperation (IMF)82	2
Statistical capacity squeezed (PARIS21)84	1
2020 Census at risk (UNFPA/UNSD)86	5









COVID-19

预览已结束, 完整报告链接和二维码如下:



